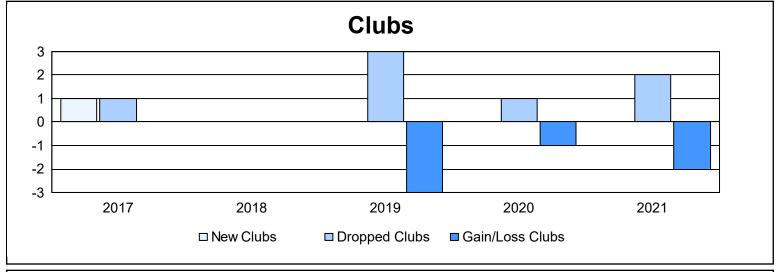
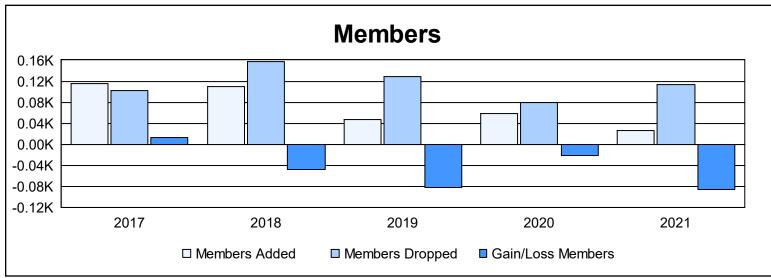
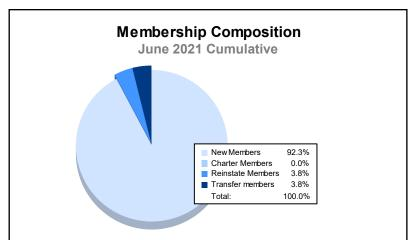
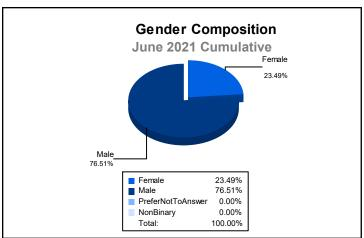
District 5M 3 As of June 2021 Cumulative

Year	New Clubs	Dropped Clubs	Gain/ Loss Clubs	New Members	Charter Members	Reinstate Members	Transfer Members	Total Member Added	Total Members Dropped	Gain/ Loss Members
2016-2017	1	1	0	86	26	0	3	115	102	13
2017-2018	0	0	0	94	6	2	7	109	157	-48
2018-2019	0	3	-3	41	1	2	2	46	129	-83
2019-2020	0	1	-1	52	0	3	3	58	79	-21
2020-2021	0	2	-2	24	0	1	1	26	113	-87
Average	0	1	-1	59	7	2	3	71	116	-45









MBR0065 Page 2 of 2 8/17/2021 9:40:28AM